

# Increased Safety & Weather Proof Terminal Box



Aria Equip Int. Co. (Design & Manufacturing)

Tel: +98 21 88 10 51 34 - 5
Fax: +98 21 88 10 51 09
Web: www.ariaequip.com
E-Mail: info@ariaequip.com







# **Explosion Proof / Increased Safety AE-Series Terminal Box**

# **Application:**

AE series junction boxes are made from anti-static, glass-fiber reinforced polyester, aluminum alloy and stainless steel given an electrostatically applied polyester coating. This treatment ensures good UV as well as thermal stability, providing mechanical impact resistance and excellent resistance when exposed either to salt mist or to marine and other damp environments. AE series junction boxes are usually installed in industrial plants where there is a risk of explosion and free, classified as Zone 1, 2, 21, 22; they are mainly used as increased safety enclosures as terminal boxes and control units.

### Type of Protection:

II 2G Ex eb IIC T6, T5, T4 Gb IP66/67
II 2D Ex tb IIIC T85°C, T100°C, T135°C Db IP66/67

#### **Certificate No.:**

ECM 19 ATEX 4808 X

#### **Applicable Standards:**

EN 60079-0:2018, EN 60079-7:2015, EN 60079-31:2014





#### Material:

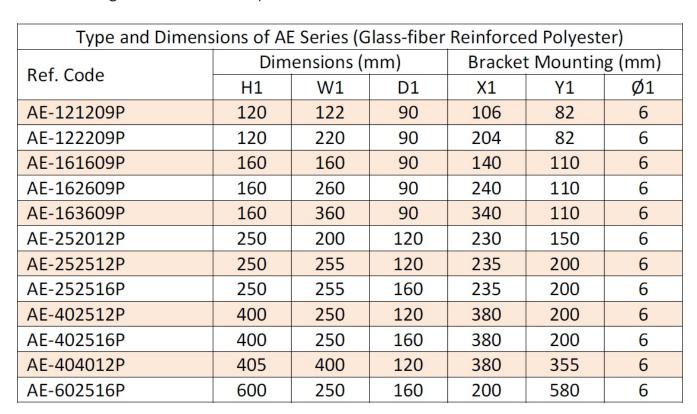
Glass fiber Reinforced Polyester (GRP)

Coating: Natural Black

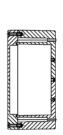
Gasket: Silicon

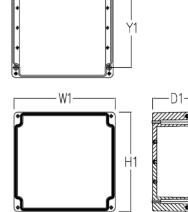


- Cover Screw Stainless Steel 304
- Internal & External Earth Facility
- Internal Earth Plate to Installation of Armored Cable Glands (on Request)
- External Hing for Cover (on Request)













## Material:

Stainless Steel 316L / 304 or Mild Steel Coating: Natural or Paint as Option

Gasket: Silicon

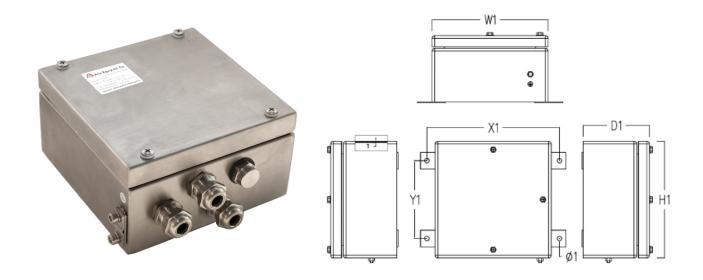
## **Technical Features:**

- Cover Screw Stainless Steel 304

- Internal & External Earth Facility

- External Hing for Cover (on Request)

Type and Dimensions of AE Series (Stainless Steel)											
Ref. Code		Dim	ensions (ı	mm)	Bracket Mounting			THK			
	H1	W1	D1	D2	D3	X1	Y1	Ø1	Т		
AE-1212	120	120	80	100	120	140	72	7	1.5		
AE-1616	160	160	80	100	120	180	112	7	1.5		
AE-2121	210	210	100	120	150	240	140	9	1.5		
AE-2616	260	160	120	150	200	190	190	9	1.5		
AE-2626	260	260	120	150	200	290	190	9	1.5		
AE-3218	320	180	120	150	200	190	250	9	1.5		
AE-3030	306	306	120	150	200	336	236	9	1.5		
AE-3826	380	260	120	150	200	290	290	9	1.5		
AE-4638	460	380	150	200	300	410	370	9	2		
AE-5040	500	400	150	200	300	430	430	9	2		
AE-6245	620	450	150	200	300	480	480	13	2		
AE-7650	760	500	150	200	300	540	600	13	2		
AE-9161	910	610	150	200	300	650	710	13	2		
AE-11071	1100	710	150	200	300	810	900	13	2		





# **Material**:

Copper free Aluminum

Coating: Gray or Paint as Option

Gasket: Silicon

## **Technical Features:**

- Cover Screw Stainless Steel 304

- Internal & External Earth Facility

- External Hing for Cover (on Request)

Type ar	d Dimensi	ons of AE	Series (Alu	uminum a	lloy)		
Ref. Code	Dim	ensions (	mm)	Bracket Mounting (mm)			
Ref. Code	H1	W1	D1	X1	Y1	Ø1	
AE-101008A	100	100	80	66	86	6	
AE-131008A	130	100	80	66	116	6	
AE-131309A	130	130	90	96	116	6	
AE-191309A	190	130	90	96	176	6	
AE-161609A	160	160	90	126	146	6	
AE-191709A	190	170	90	136	176	6	
AĔ- 191711A	190	170	110	136	176	6	
AE-251909A	250	190	90	156	236	6	
AE-282311A	280	230	110	196	266	6	
AE-332314A	330	230	140	190	312	6	
AE-412311A	410	230	110	193	392	6	
AE-413116A	410	315	160	273	391	6	



